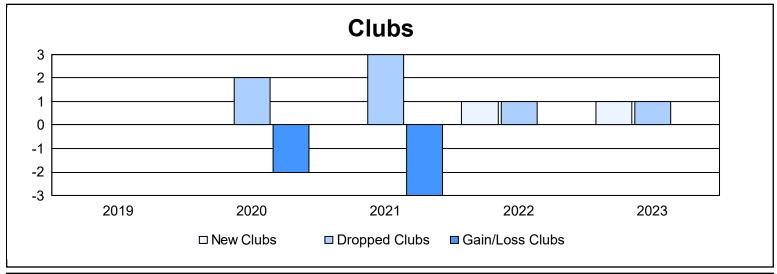
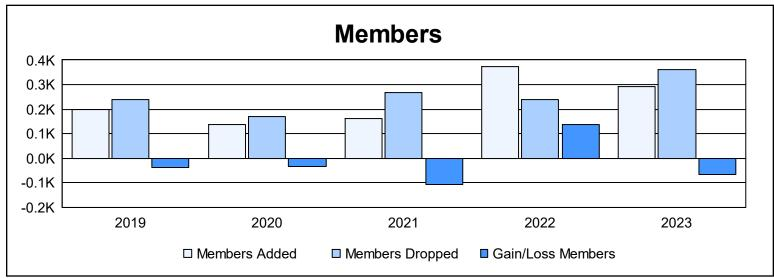
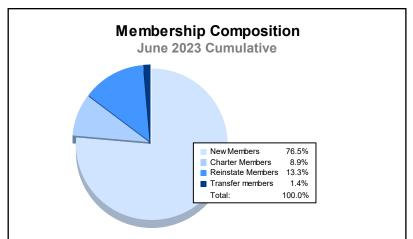
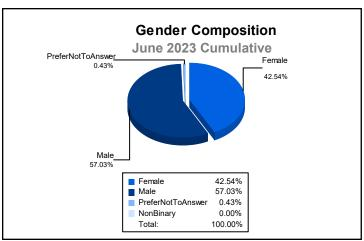
District 49 A As of June 2023 Cumulative

Year	New Clubs	Dropped Clubs	Gain/ Loss Clubs	New Members	Charter Members	Reinstate Members	Transfer Members	Total Member Added	Total Members Dropped	Gain/ Loss Members
2018-2019	0	0	0	176	7	15	1	199	237	-38
2019-2020	0	2	-2	125	0	4	9	138	170	-32
2020-2021	0	3	-3	142	1	14	3	160	268	-108
2021-2022	1	1	0	317	28	27	3	375	239	136
2022-2023	1	1	0	224	26	39	4	293	361	-68
Average	0	1	-1	197	12	20	4	233	255	-22









MBR0065 Page 2 of 2 5/10/2024 0:27:22PM